How COVID-19 Impacts Curlers, Facilities, and the Future of Curling



Check out the links and resources below:

COVID DISCLAIMER: The information provided in this recorded webinar and following resources is intended for viewers to make their own educated decisions about curling, managing curling events, and curling club operations. The ideas, values, and beliefs expressed are not of the Curler Outreach Program, nor are recommendations meant to be implemented in place of guidelines and procedures issued by USCA, WCF, CCA, other national and international governing sport organizations, CDC, and WHO.

The Curler Outreach Program proudly uses a platform to address critical issues and facilitate necessary discussion.

1 WATCH THE WEBINAR "HOW COVID-19 IMPACTS CURLERS..." ON VIMEO

With guests Dr. Paul Luethy, PhD, Dr. Joe Gorz, DO, and Don Powell The Curler Outreach Program would like to offer a sincere thank you to our guests for sharing their time and expertise.

Recorded on January 24th, 2021

ESTIMATE AIRBORNE DECAY OF SARS-COV-2 (VIRUS THAT CAUSES COVID-19)

Use the sliders to select the UV index, temperature and relative humidity of interest.

ESTIMATING THE BURDEN OF COVID-19
SYMPTOMS AMONG PARTICIPANTS AT THE
2020 USA CURLING CLUB NATIONAL
TOURNAMENT

A study by Dr. Paul Luethy mentioned in "How COVID-19 Impacts Curlers..." webinar.

COVID-19 HALTS WORLDS QUALIFIER IN DENMARK - WHAT WE CAN LEARN

Rocks Across the Pond Podcast

CHARLOTTE CURLING ASSOCIATION COVID-19 OPERATING PROCEDURES

Charlotte Curling's COVID-19 game plan evolution since August 2020. See how their board updated the six plans over time.

ESTIMATED SURFACE DECAY OF SARS-COVID-19)

Use the sliders to select the UV index, temperature and relative humidity of interest.

7 MICROCOVID PROJECT

An interactive risk assessment and calculator based on a variety of factors.

MORE COVID-19 UPDATES AND RESOURCES

Via USCA
Via CCA
Via WCF
Via CDC
Via WHO

How COVID-19 Impacts Curlers, Facilities, and the Future of Curling

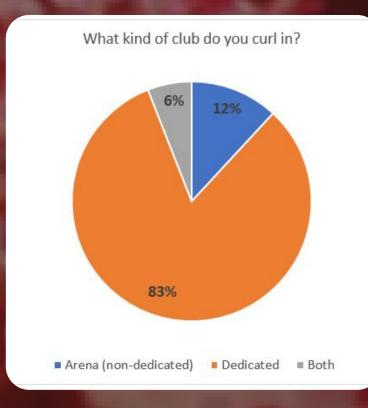


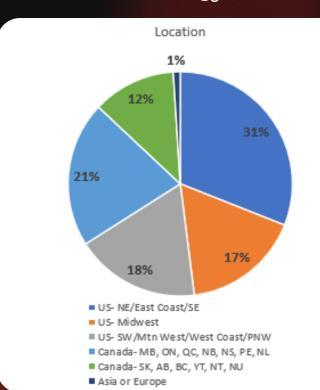
Results from the curling demographic poll:

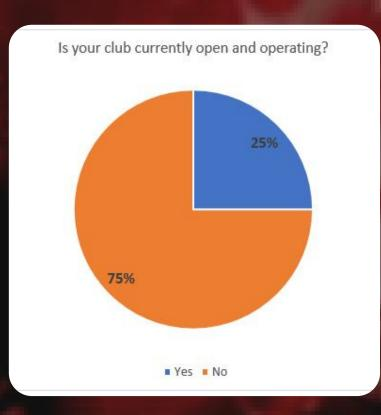
Data taken from the "How COVID-19 Impacts Curlers..." webinar (1/24/21) presented by the Curler Outreach Program.

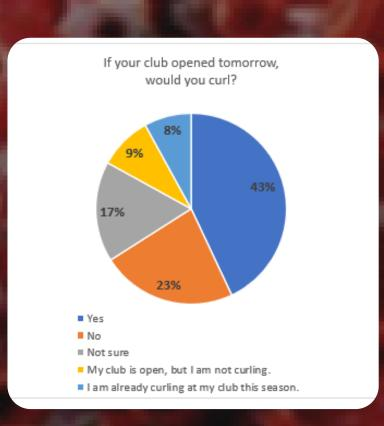
> Sample size reporting was 132 participants. Participants reported by Zoom poll.

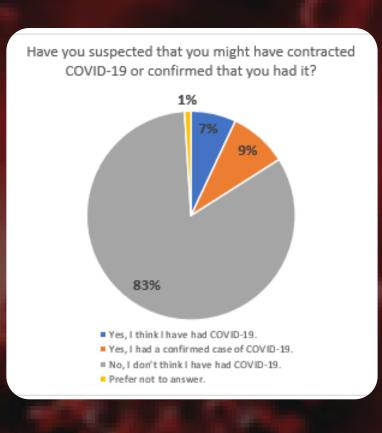
If you would like to see more data from the poll, please email curleroutreach@gmail.com.

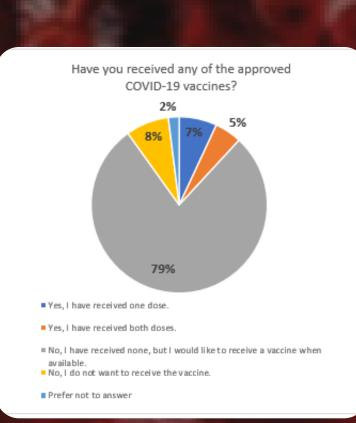












Keep up to date on the latest from Curler Outreach, and never miss a webinar:









